


Riya started to count the number of coins `1, `2, `5, `10 and Sahil started to count notes of `10, `20, `50 and `100. Look at these coins and notes, and write their denominations below.







Let us Do

A. One ball ocosts `20.


Riya gives ____ coins of `5 for the ball.

Sahil gives ____ note of `10 for the ball.

- B. Name the toys you can buy for `10.
- C. Name the toys you can buy for `20.
- D. If the cost of a car is `14 and Riya has `10 with her, how much more money does she need to buy the car?
- E. Riya and Sahil together have `30. Write the name of the toys which they can buy.



Find the total amount and tick othe correct option.






Make your own currency notes and coins of paper slips. Play a shopping game in the classroom.

Some children will be shopkeepers and others customers. Let them to buy things using play money made by paper slips. Encourage them to pay money in different combinations.



Fill or draw the amount in different combinations using the given currency.



Match the same amount by drawing a line.



В.





C.





Saving money is a good habit. Discuss.



Try to make your own gullak with a spare box at your home with the help of your siblings or elders.



Ask children to form different combinations for a given amount using play money.

