
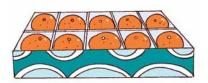
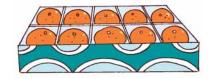


Simran was putting oranges in boxes. Each box can hold 10 oranges. How many boxes would she need?



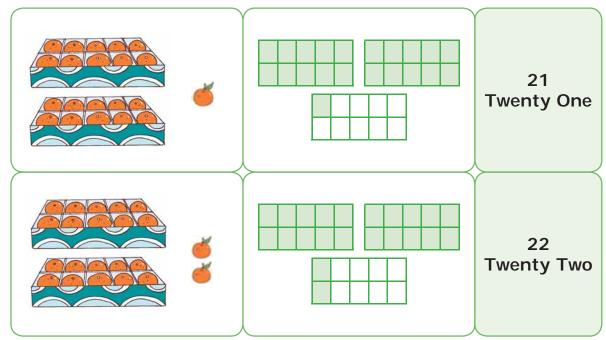
She packed them in boxes.

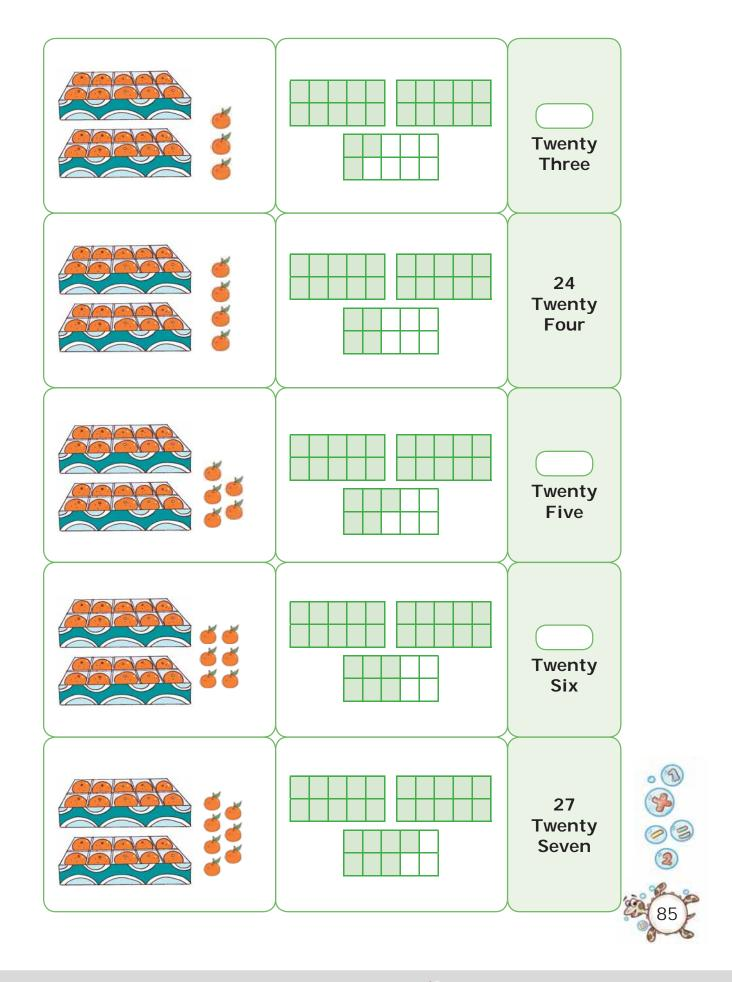


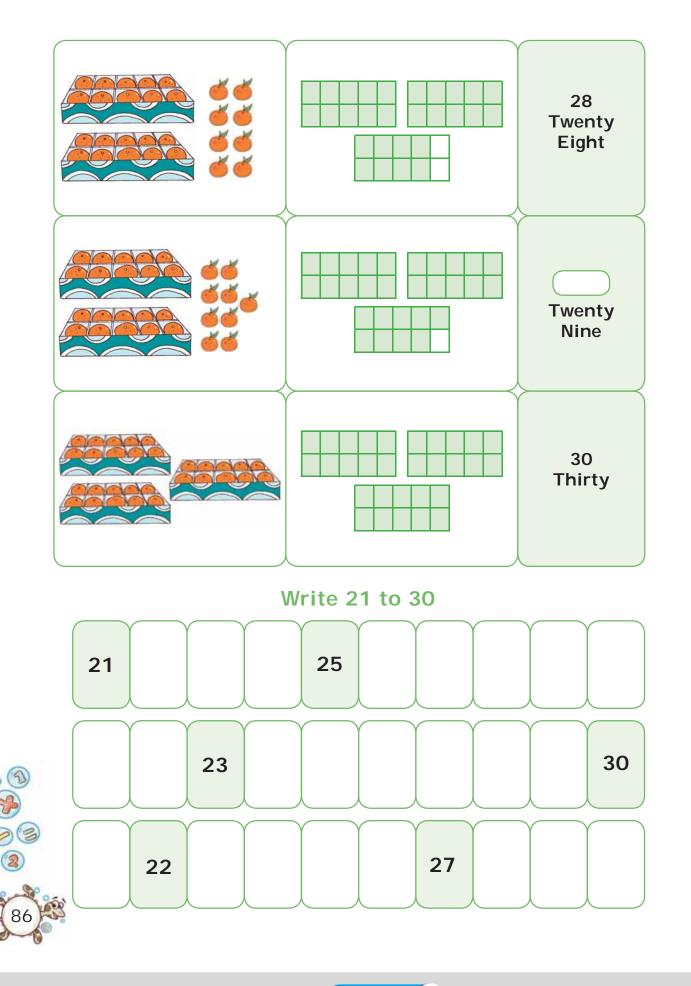




Do you know how many oranges are there?



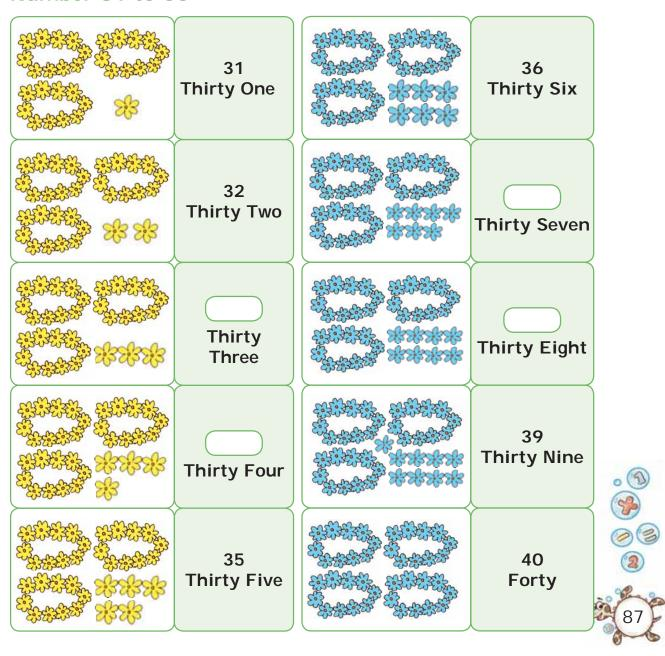




Let us count the number of flowers and the number of neem daatun.



Number 31 to 50

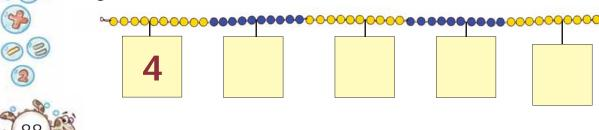




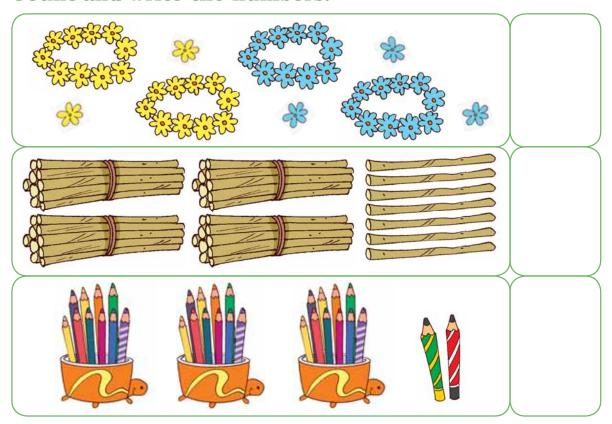




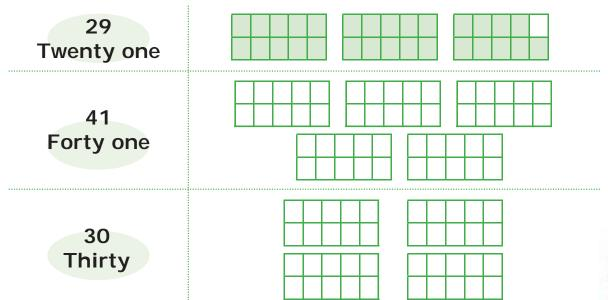
- A. Pick up any number card from 1 to 50. Can you place the number card with the help of the clip on *ginladi* at the right place?
- B. Write the number on the number cards placed on the *ginladi*.



Count and write the numbers.



Fill up the tens frames to show the number. One has already been done for you.



Use *ginladi* to talk about tens and numbers 21 to 50. Also encourage children to count backwards from any given number using *ginladi* or number line initially. Once they gain confidence, they can do without the *ginladi*.





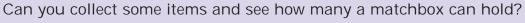


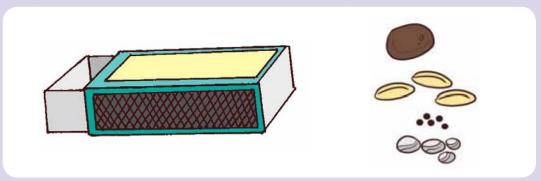
Fill up the missing numbers.





Farzana said that she has packed more than fifty amazing things in her matchbox. Her friends wondered what these things could be. They had a big surprise when she opened her box.



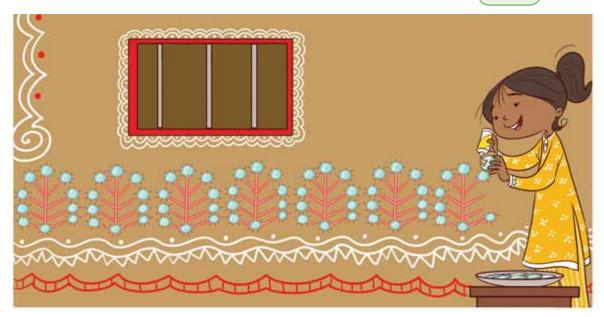







Numbers from 51 - 99

Ankita is pasting mirrors on her house. Help her to find out how many mirrors she has used in the design.



Count and write the numbers from 51 to 60



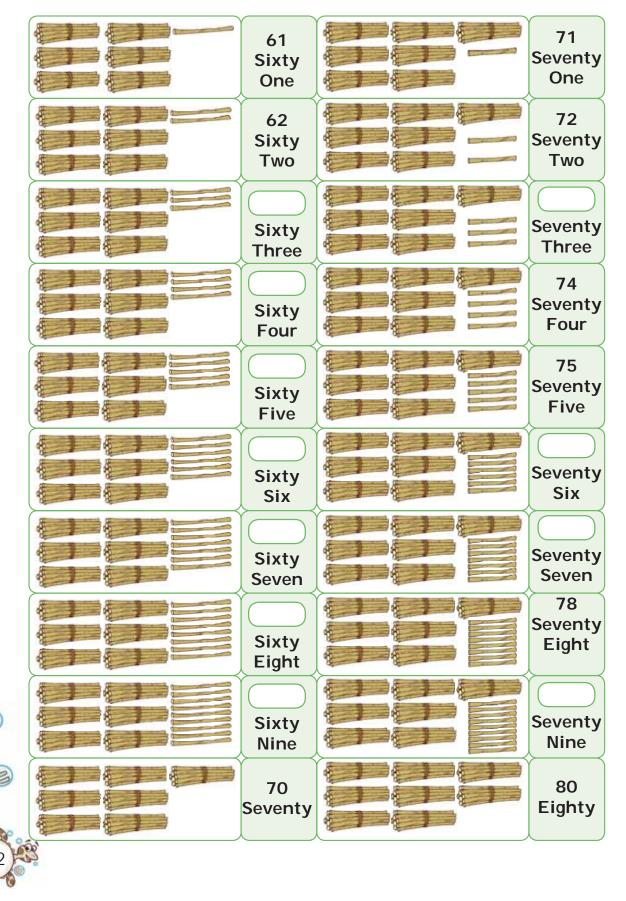








Count and write the numbers from 61 to 80



Count and write the numbers from 81 to 100





Tie a *ginladi* from one end to the other. Choose a random number (1 to 99) card. Attach the number cards at the appropriate place on the *ginladi* with a clip. Play with your friends using other cards also.



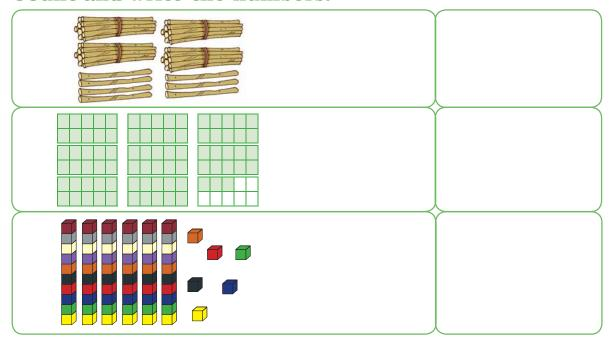
Use *ginladi* to add numbers. Ask about the numbers between any two given numbers.







Count and write the numbers.



Make a slide and ladder game by filling the missing numbers.

100		98	97	96	95	1		92	
81	82	83	84		86	87	88		90
80	79	\Diamond	77	76		74	73	72	71
61	62	63		65	66		68	68	
	59	58		56		54	53	52	51
41	42	43	1	45	S.	3	48	1	50
40	H	38	37	36	(34	33	32	31
21	22	1	24	25		27	28	1	30
20	19	18	17	16	15		13	12	11
1	2	3		5	6		8	9	

This game can be played outdoors (with a chalk, draw squares with movable sticks and ropes as ladders and slides). Some task cards can be placed on the squares. Instructions can also be modified like jump to a number where the digits are exchanged, skip one number on your right and jump, etc.





Look at the Picture





Let us Talk

- A. Observe and discuss what is happening in the picture.
- B. What are the different things which you see in the given picture?
- C. How many houses are there?
- D. How many people are there in the picture?
- E. Guess how many lines are used to draw the leaves of a tree.
- F. Do you know the special name for this type of painting?
- G. Which part of Gujarat is famous for 'Warli' painting?





Make your own warli drawing.

